Ice-O-Matic

ICE0606/0605 - Cube Ice Maker



Features

- Space saving 20" (508 mm) tall design.
- Produces up to 652 lbs (296 kg) of ice per day.
- Harvest Assist provides consistent ice production for the life of the ice maker while reducing energy consumption and increasing capacity.
- Pure Ice® exclusively by Ice-O-Matic. Built-in antimicrobial protection for the life of the ice maker inhibits bacteria growth on ice maker surfaces. Ice-O-Matic's optional water filtration system provides protection against unpleasant tastes, odors and scale formation.
- Durable, electroless nickel plating on all evaporator plates ensures reliability.
- Longest warranty in the industry. Purchase an Ice-O-Matic water filter with your cube ice maker, replace the filter every six months, and the evaporator warranty is extended to 7 years parts and labor (available in the U.S. and Canada only).
- Constructed from corrosion-resistant stainless steel and fingerprint-proof plastic.
- Free optional top air discharge available for maximum ice production in a small space.

Options & Accessories

Water Filters						
Ice Machine		Manifold				
Model	System	Replacement	System			
ICE0606	IFQ1	IOMQ (1)	N/A			
ICE0605	IFQ1	IOMQ (1)	N/A			
	•					

Ice Maker Warranty

Every Ice-O-Matic ice maker is backed by a warranty that provides both parts and labor coverage.

- Three years Parts and Labor.
- Five years **Parts** coverage on the evaporator and compressor.
- Seven years Parts and Labor on the evaporator when you purchase an Ice-O-Matic water filter with your cube ice maker and replace the filter every six months (available in the U.S. and Canada only).

Ice Form



5 11 5 1							
Full Cube							
W x D x H (in)							
W x D x H (mm)	22 x 22 x 22						
Half Cube							
W x D x H (in)	%x %x %						
W v D v H (mm)	22 v 22 v 10						

Bin Chart

Kits for Combining Wider Bins with Smaller Models

	Ice Storage Bins								
	Model No. B25 B40 B42 Capacity 255 lbs (116 kg) 365 lbs (165 kg) 374 lbs (170 kg) Width 30 in (762 mm). 30 in (762 mm) 22 in (559 mm)		B55 556 lbs (252 kg) 30 in (762 mm)	B100 927 lbs (420 kg) 48 in (1219 mm)	B120 1193 lbs (541 kg) 48 in (1219 mm)	B150 1499 lbs (679 kg) 60 in (1524 mm)	B170 1866 lbs (846 kg) 60 in (1524 mm)		
Kits	ICE0606	Kit not required	Kit not required	N/A	Kit not required	KBT 5	Filler Kit Required	Filler Kit Required	Filler Kit Required
室	ICE0605	Kit not required	Kit not required	N/A	Kit not required	KBT 5	Filler Kit Required	Filler Kit Required	Filler Kit Required

^{*} See Ice-O-Matic Price List for Adapter Kits to combine ice makers with most available ice/beverage dispensers.















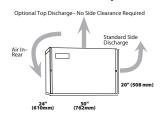


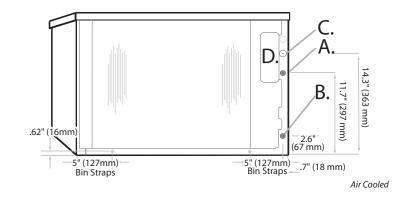
Ice-O-Matic

Air Cooled

Please note: air-cooled units require 6" (152 mm) clearance for air intake and exhaust.

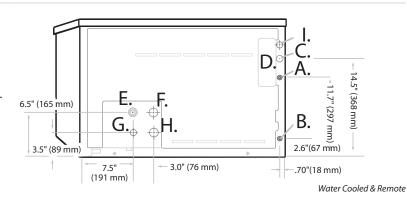
- A. Ice maker potable water in, %" FPT.
- **B.** Ice maker water out, 3/4" FPT.
- C. Hole for electrical connections, %".
- D. Electrical connection junction box.





Water Cooled/Remote

- A. Ice maker potable water in, %" FPT.
- **B.** Ice maker water out, 3/4" FPT.
- C. Hole for electrical connections, %".
- **D.** Electrical connection junction box.
- E. Condenser water in, 3/8" FPT (water only).
- F. Condenser water out, ½" FPT (water only).
- G. Liquid line, ¾" male quick connect coupling for precharged line set (remote only).
- **H.** Discharge line, ½" male quick connect coupling for precharged line set *(remote only)*.
- **I.** Hole for remote connections, %" (remote only).



Operating Requirements

	Minimum	Maximum		
		60 Hz	50Hz	
Ambient Temp. Range Air	50°F (10°C)	100°F (38°C)	110°F (43°C)	
Water Temp.	40°F (4.4°C) 100°F		110°F (43°C)	
Water Pressure	20 PSIG (1.4 BAR)	60 PSIG (4.1 BAR)		

Dimensions

All Models				
W x D x H (inches)	30 x 24 x 20			
W x D x H (mm)	762 x 610 x 508			

Specifications

		Ice Production per 24hrs 70°F air/ 90°F air/		Water Usage gallons per 100 lbs of Ice		kWH Used per 100 lbs of ice @		Min.		Approx.
		50°F water	70°F water		()°F water	90°F air/	Voltage Characteristics	Circuit Ampacity	Fuse Size	BTUs per hour
Model Number	Cond. Unit	lbs (kg)	lbs (kg)	Potable	Condenser	70°F water				
ICE0605A	Air	636 (289)	459 (209)	22.0	-	5.8	230/50/1	9.9	16	9,523
ICE0605R	Remote*	555 (252)	474 (215)	27.9	-	6.2	230/50/1	10.3	16	10,138
ICE0605W	Water	609 (277)	523 (238)	24.3	114	4.6	230/50/1	7.4	16	9,684
ICE0606A	Air	652 (296)	506 (230)	25.2	-	5.9	208-230/60/1	11.5	15	10,566
ICE0606T	Air	652 (296)	505 (230)	25.8	-	6.2	208-230/60/1	10.4	15	10,884
ICE0606R ★	Remote*	605 (275)	502 (228)	24.9	-	6.3	208-230/60/1	12.9	15	10,850
ICE0606W	Water	619 (281)	576 (262)	29.0	148	4.7	208-230/60/1	8.7	15	10,767

*Requires VRC 1061 Remote Condenser and precharged line set

11100 E. 45th Avenue Denver, CO 80239 Phone: 1.866. PURE. ICE Fax: 303.371.6296 www.iceomatic.com

Part:

A-01/09 1008